Amphenol[®]



H4 PV Panel Connector

Amphenol Industrial Solar Technologies (AIST) offers products and solutions for all segments of the solar electric system. AIST understands the need for efficient (low loss) power transfer, highly reliable, and cost effective solutions that are required to be competitive in this industry. We can provide panel manufacturers, installers, and OEM's with connectivity products for both thin film and crystalline silicon technologies. Designed for applications that use solar inverters and combiner boxes. The H4 PV Panel Connector is dual-rated for UL and TÜV. The connector meets NEC 2008/2011 requirements without the need for extra locking collars or locking sleeves and is available in four different gauges including 14 AWG rated at 32A, 12 AWG rated at 40A, 10 AWG rated at 44A and 8 AWG rated at 65A. Amphenol Industrial can help you power the planet with the sun. The H4 PV Panel Connector is just one product out of many solar interconnect solutions AIST has to offer.

H4 Features:

- UL and TÜV dual approval
- Fully intermateable with industry standard
- Meets all NEC 2008/2011 requirements
- · Quick and easy secure snap lock mating
- Simple unlocking tool meets NEC requirements
- Long-term UV and Ozone resistance
- · Highest current rating in industry
- RoHS compliant
- Complete Cable Assemblies available
- Low contact resistance means low loss
- Ready for field assembly

www.amphenol-industrial.com






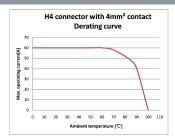
H4 PV Panel Connector

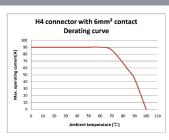
Technical Data						
Rated current	32A(2.5mm, AWG14), 40A(4.0mm, AWG12), 44A(6.0mm, AWG10), 65A(10.0mm, AWG8)					
Rated voltage	1000V (IEC/TÜV), 1000V(UL)					
Test voltage	6kV for 1 minute, 10kV impulse (1.2/50μS)(IEC)					
Typical contact resistance	0.25 m Ω					
Contact material	Copper, tin plated					
Contact system	Machined/Cold Formed or Stamped & Formed with RADSOK® insert					
Insulation material	PC					
Locking mechanism	Snap-lock, special unlock tool required to un-mate as required by NEC2008					
Cable strain relief	Compression gland with ratcheting gland nut					
Degree of protection	IP68 (1 meter, 1 hour) mated					
Safety class	II (IEC61140)					
Pollution degree	2 (IEC60664)					
Overvoltage category	III (IEC60664)					
Flame class	UL94-V0					
Ambient temperature range	-40°C to +90°C					




Derating curves









How to order																
	1		2		3		4		5		6		7		8	
	H4		С		F		M		2	D		I		S		
	Product line		Product type		Gender Connector Type			Cable size		Approvals		Packaging		Variations		
H4	H4	С	Connector	F	Female +	М	PanelM12	1	1.5- 2.5mm²/ 16-14 AWG (S & F Contact)	Т	TÜV	- 1	Single		Leave Blank for Machined Contact	
				М	Male -	N	Panel M14	2	2.5mm²/ 14 AWG (Machined Contact)	U	UL	С	100pcs, Bags	S	S & F Contact (Single Contact)	
				Р	Mated Pair			4	4.0mm²/ 12 AWG (Machined Contact)	D	Dual	D	500pcs, Bags			
								4	4.0-6.0mm²/ 12-10 AWG (S & F Contact)							
								6	6.0mm²/ 10 AWG (Machined Contact)							
								8	10.0mm²/ 8 AWG (Machined Contact Only)							
								0	Less Contacts							

How to order accessories						
Description	Ordering code					
H4 Sealing Cap Female	H4PF					
H4 Sealing Cap Male	H4PM					
H4 Strip Tool	H4TS0000					
H4 Crimp Tool (machined contact)	H4TC0001					
H4 Crimp Tool (S & F contact)	H4TC0002					
H4 Wrench Tool	H4TW0001					
H4 Universal Unlocking Tool	H4TU0000					
H4 Tool-Kit	H4TK0000					





H4 Sealing Cap Female









H4 Strip Tool

Notice: Specifications are subject to change without notice. Contact your nearest Amphenol Corporation Sales Office for the latest specifications. All statements, information and data given herein are believed to be accurate and reliable but are presented without guarantee, warranty, or responsibility of any kind, expressed or implied. Statements of suggestions concerning possible use of our products are made without representation or warranty that any such use is free of patent infringement and are not recommendations to infringe any patent. The user should assume that all safety measures are indicated or that other measures may not be required. Specifications are typical and may not apply to all connectors.

For further information on your individual application requirements, contact: Amphenol Corporation

North America: Amphenol Industrial Operations 180 N. Freeport Drive, Plant 4 Nogales, AZ 85621 Tel: (520) 285-5130 Fax: (520) 285-5134 Europe: Amphenol Industrial Operations Europe Via Barbaiana 5 1-20020 Lainate (MI) Italy Tel: +39 02 93254.204 Fax: +39 02 93254.444

Middle East:
Amphenol Middle East Enterprises FZE
Office C-37 PO Box 21107
Ajman Free Zone, UAE
Tel: +9716-7422494
Fax: +9716-7422941

Asia:
Amphenol Technology Shenzhen Ltd
Block 5 Fuan 2nd Industrial Park
Dayang Rd, Fuyong Baoan
Baoan, Shenzhen, China 518103
Tel; +86 755 2881 8389
Fax; +86 755 2991 8310
Email: enquiry@amphenol-aio.com

单击下面可查看定价,库存,交付和生命周期等信息

>>Amphenol(安费诺)